GRAND VIEW

PAYMENT PLAN INSTRUCTIONS

To set up your payment plan, go to www.grandview.edu and select Make a Payment on the top bar.



ADMISSIONS

ontact the Business Office at 515-263-2807 if you have any questions or issues. Thank your

MAKE A PAYMENT dent payments can be ma ent. Secure. Get started below

WEEKEND STUDENTS

ATHLETICS

STUDENT LIFE

On the Make a Payment page, you can enroll in a payment plan and submit payment.

On the Enroll in a Payment Plan page, click the link to enroll.

The Official Payments website is not yet mobile friendly.

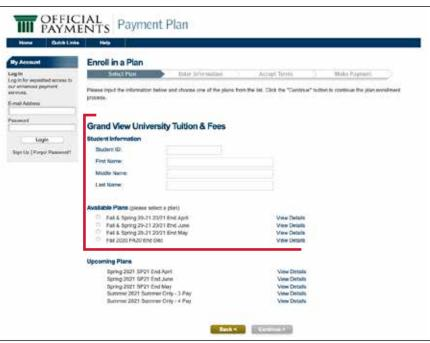
	ROLL IN A MENT PLAN	FREQUENTLY ASKED QUESTIONS		YOUR GV PAYMENT OPTIONS		
GRAND VIEW	ACADEMICS	ADMISSIONS	ATHLETICS	STUDENT LIFE	ABOUT	٩
FIRST YEAR STUDENTS	ENROLL I	N A PAYN	IENT PL/		PAYMENT PLAN	
TRANSFER STUDENTS	Grand View has partnered with Official Payments to other a secure, convenient and interest-free way to automatically withdraw payments from your backing account or oveils pand over the course of the sementer. You may also choose to				 To set up your payment plan, gr here and select "Enroll in a Plan." 	
GRADUATE STUDENTS	initiate the payment. The amount due from the bill		course of the semest		2. Select the following Iowa: Payment Entit View University, Pla Tuition & Freesard c	y + Grand n Group >

Enter: Student ID First Name Last Name

Select one of the **Available Plans**.

Each payment plan has a due date of the 5th of each month. There is a 15-day grace period before a \$20 late fee is assessed by Official Payments and your account will be coded late with Grand View. A late fee will then be assessed of 1.5% on the student's outstanding balance.

Click Continue



Enter Plan Amount

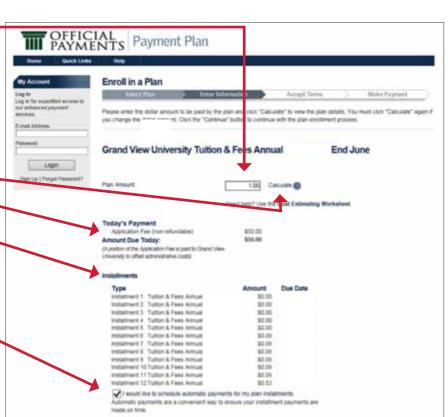
If you choose a twelve-month payment plan, double the amount due for the Fall statement. This provides the amount due for the fall and spring, assuming the student does not drop below the current enrollment status.

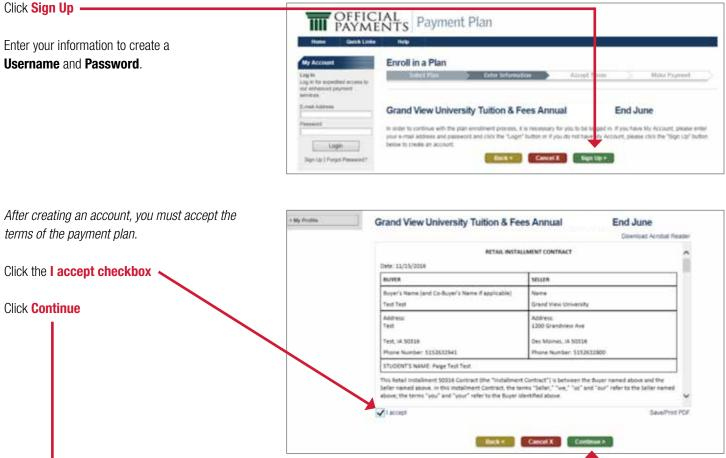
Click Calculate

The **Application Fee** displays the amount due today.

Installments displays the amounts to be paid by the 5th of the month.

To schedule automatic payments, click the **box next to "I would like to schedule automatic payment for my plan installments."**





This screen identifies the **Student Information**, Amount Due Today and Installments.

If you chose automatic payments, you will be able to change the due date. You have 15 days after the 5th before the account is considered late. A notice will pop up if you change the due date to any day other than the 5th.

If you already stored an account with Official Payments, you would be able to select the Stored Account. If you have not stored an account for the payment plan, click Make Payment.

This opens another window asking for payment with an e-check or credit card.

If a credit card is used for the application fee or the installment payments, a 2.35% service fee will be charged on the payment.

